

SF₆

Is it an essential medicine? Presentation to HCWH May 2021

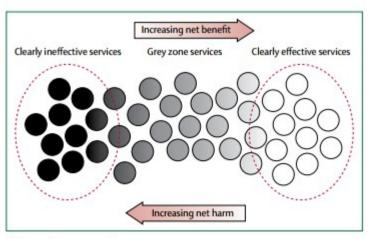
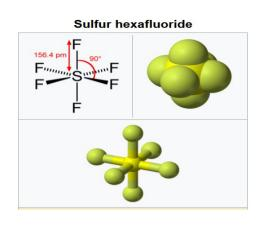


Figure 1: Grey zone services

SF₆

What is it What is it used for Origin of SF6 Repurposing **GHG** emissions Use in medicine Licensing Q & A Next steps

SF



Sulphur hexafluoride is used as an electrical insulator

SF6 has a global warming potential of 23,500

Sulphur hexafluoride has an atmospheric lifetime of 800–3,200 years

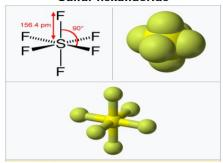
It is inorganic, colourless, odourless, non-flammable, and non-toxic

SF6 has an octahedral geometry, consisting of six fluorine atoms attached to a central sulphur atom

SF6 is poorly soluble in water but soluble in organic solvents

Used in magnesium, aluminium, and electronics manufacturing

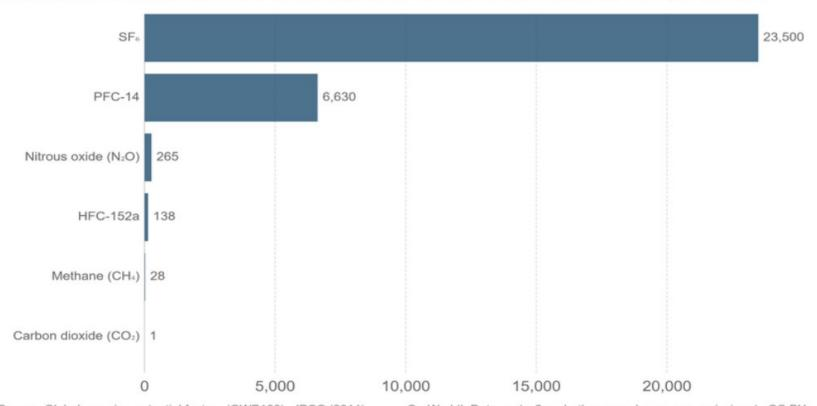
Sulfur hexafluoride



Global warming potential of greenhouse gases over 100-year timescale (GWP₁₀₀)



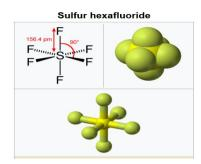
Global warming potential factors of greenhouse gases as measured over a 100-year timescale (GWP₁₀₀). GWP measures the relative warming impact of one unit mass of a greenhouse gas relative to carbon dioxide. A GWP₁₀₀ value of 28 therefore means one tonne of methane has 28 times the warming impact of one tonne of carbon dioxide over a 100-year timescale.



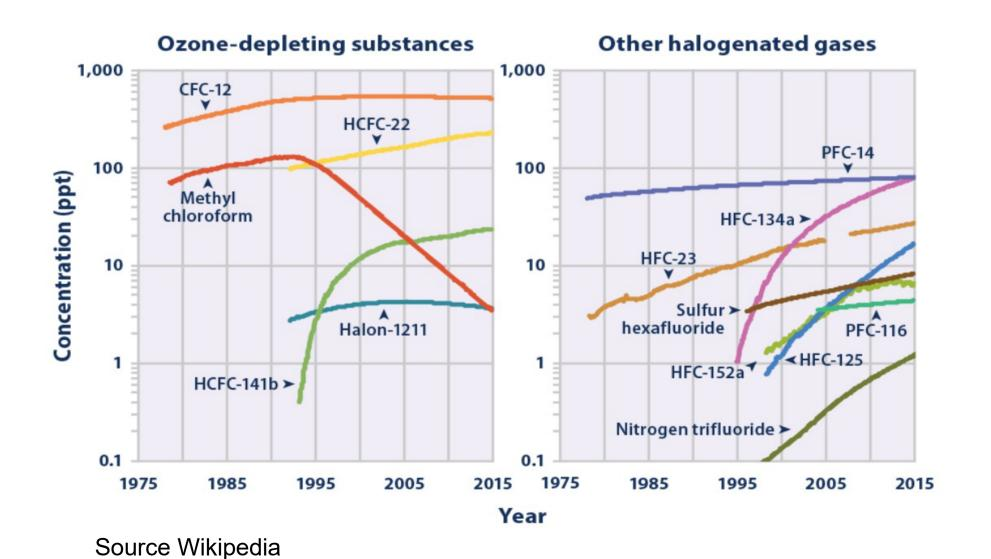
Source: Global warming potential factors (GWP100) - IPCC (2014)

OurWorldInData.org/co2-and-other-greenhouse-gas-emissions/ • CC BY

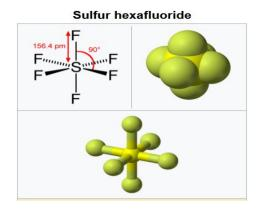
Image: Our World in Data

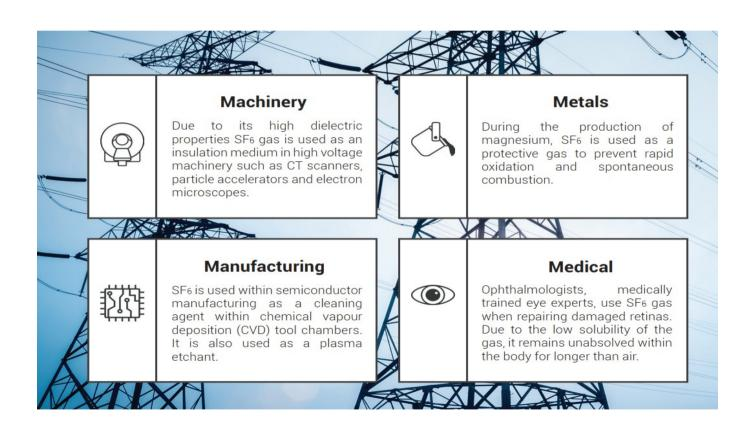


Atmospheric concentration of a select group of halogenated gas from years 1978 to 2015



SF₆





SF₆

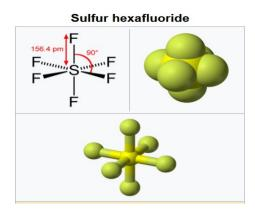
Sulfur hexafluoride

Machinery

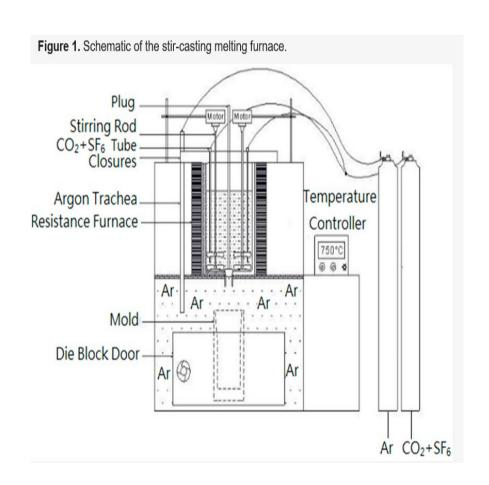




SF_6



Metals







Sulfur hexafluoride

Manufacturing

SF₆ as a process gas in the semiconductor industry




Fig. 21 Silicon wafer

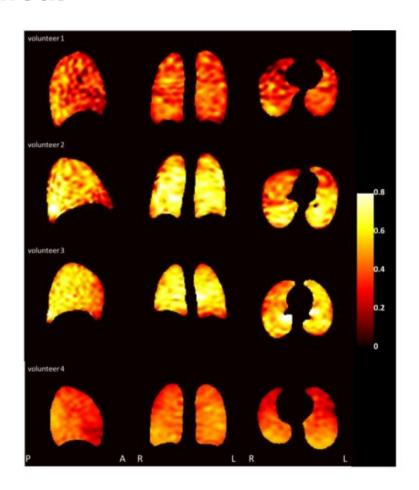


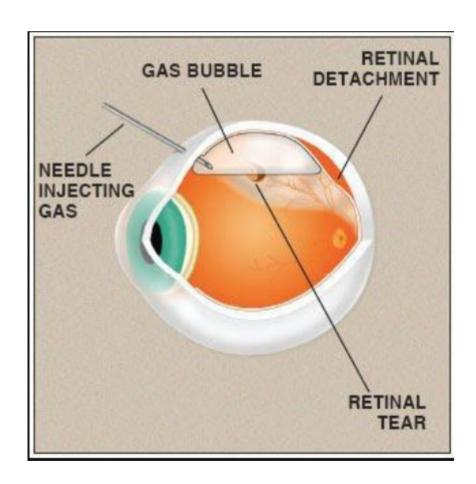
Micro-Electro-Mechanical-Systems

SF₆

Sulfur hexafluoride

Medical





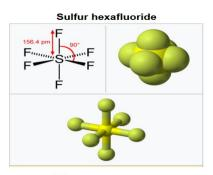
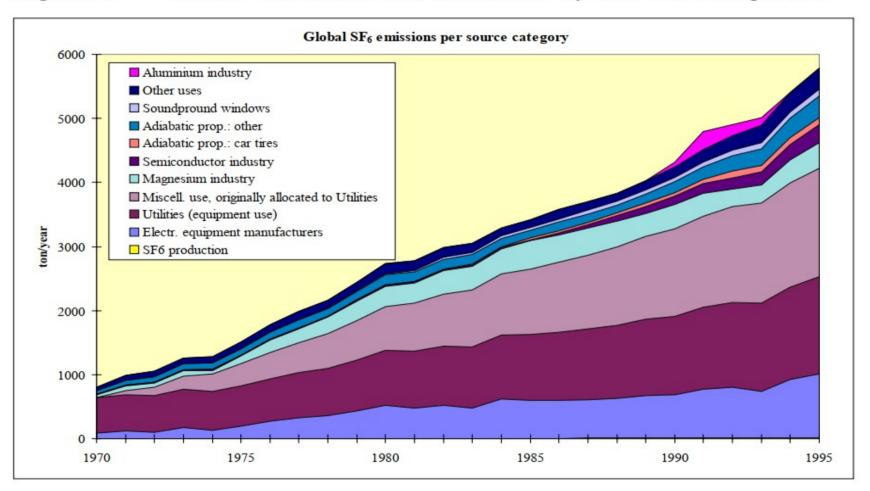


Figure 4 Global historical SF6 emissions by end-use categories



Global Emission Sources of Greenhouse Gas Emissions from Industrial Processes: SF6 1998

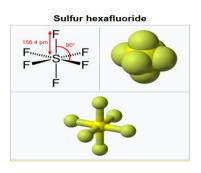
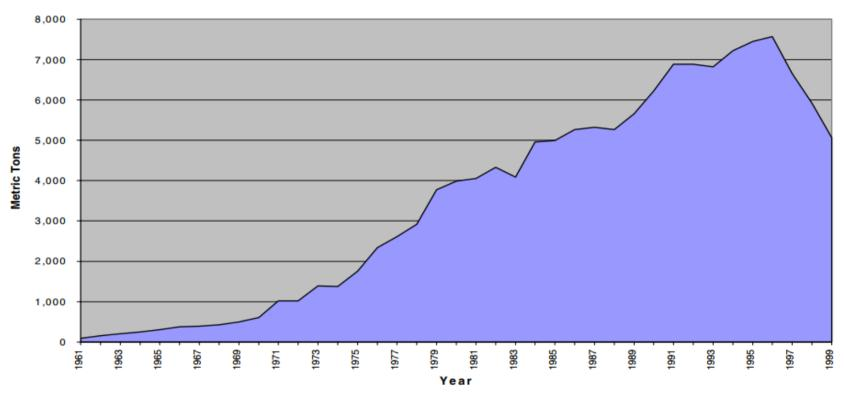


Figure 1. Total Annual Sales of SF₆ (1961-1999)



Focusing on just the past 20 years, there has been mixed growth in the various market sectors, although original equipment manufacturers remains the largest market application (Figures 2 and 3). The electronics sector has increased steadily but represents a very small partion of the overall market. Most other sectors have declined in recent years.

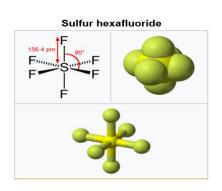
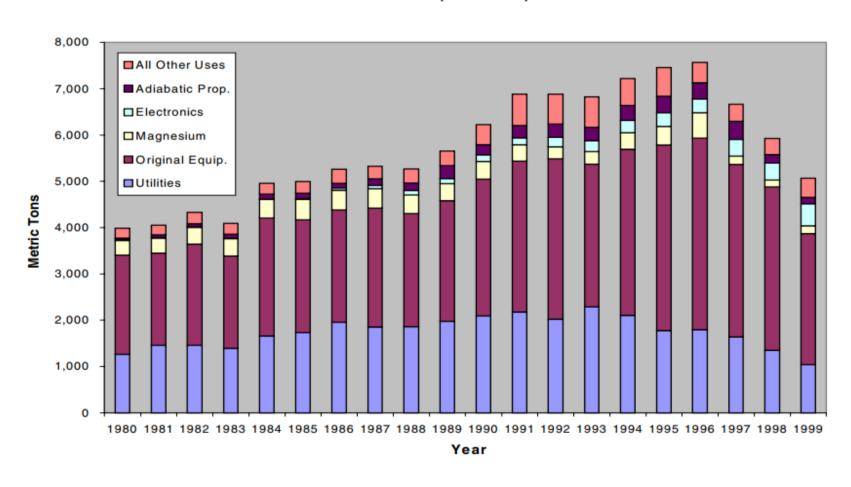
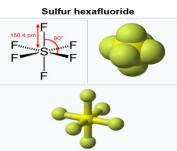


Figure 2. Sales of SF₆ by End-Use Category (1980-1999)





CARB Amending SF6 Regulation: Stricter Requirements for California Electrical Equipment

By Latham & Watkins LLP on March 4, 2019
Posted in Air Quality and Climate Change, California

California proposes phasing out the use of SF6 in GIE and further reducing allowable GHG emissions from such equipment.

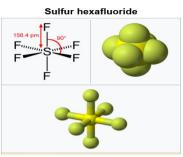
By Aron Potash and Kimberly D. Farbota

California Air Resources Board (CARB) staff recently published a <u>discussion draft</u> (Draft Amendments) of potential changes to the current <u>Regulation for Reducing Sulfur Hexafluoride</u> <u>Emissions from Gas Insulated Switchgear</u> (SF6 Regulation).

Key proposed changes to the SF6 Regulation include:

- Phasing out sulfur hexafluoride (SF6) gasinsulated equipment (GIE)
- Further reducing allowable emissions from GIE
- Expanding the regulation to encompass greenhouse gases (GHG) other than SF6







SF₆ Alternatives Literature Review

As a result, the Energy Industry has been actively seeking an alternative solution to ideally eliminate it from power network assets. Research has examined a multitude of different mediums; however it has been difficult to identify a suitable alternative which satisfies all the requirements. There are a number of candidates which have been successful in recent laboratory trials and these are currently being assessed in field tests.

From literature, there are a number of attractive alternatives to SF₆ including AirPlus (developed by 3M and ABB), g³ (developed by 3M and GE), HFO1234zee and solid epoxy.

The identified possible interrupting alternatives to SF_6 are g^3 and vacuum interruption.

Pending engagement with manufacturers, it is anticipated that these mediums will be retrofit into existing switchgear and tested to support possible integration into business as usual, on the basis of positive outcomes from laboratory tests.

A Literature Review on SF6 Gas Alternatives for use on the Distribution Network 26.01.2018

Table 2.1 Key drivers of greenhouse gas emissions excluding land-use and global shares

Type of gas	Share gas in GHG	Main source drivers/ Other source drivers	Share in gas total	Year of statistics
CO ₂	72%	Coal combustion	39%	2018
100		Oil combustion	31%	2018
		Natural gas combustion	18%	2018
		Cement clinker production	4%	2017
		Subtotal drivers of CO ₂	92%	
CH ₄	19%	Cattle	21%	2017
		Rice production	10%	2018
		Natural gas production (including distribution)	14%	2018
		Oil production (including associated gas venting)	9%	2018
		Coal mining	10%	2018
		Landfill: municipal solid waste generation ~ food consumption	10%	2013
		Waste water	11%	
		Subtotal drivers of CH ₄	85%	
N ₂ O	6%	Cattle (droppings on pasture, range and paddock) *	23%	2017
		Synthetic fertilisers (N content) *	13%	2017
		Animal manure applied to soils *	5%	2017
		Crops (share of N-fixing crops, crop residues and histosols)	11%	2017
		Fossil fuel combustion	11%	2018
		Manure management (confined)	4%	2017
		Indirect: atmospheric deposition & leaching and run-off (NH ₃)*	9%	2017
		Indirect: atmospheric deposition (NO _x from fuel combustion)	7%	2018
		Subtotal drivers of N₂O, incl. other, related drivers (*)	83%	
F-gases	3%	HFC use (emissions in CO ₂ eq)	61%	NA/2017 **
		HFC-23 from HCFC-22 production (emissions in CO₂ eq)	22%	NA/2017 **
		SF ₆ use (emissions in CO₂ eq)	14%	NA/2017 **
		PFC use and by-product (emissions in CO ₂ eq)	3%	NA/2017 **
		Subtotal drivers of F-gases	100%	



Sulfur hexafluoride

Trends in global CO_2 and total greenhouse gas emissions: 2019 Report

The Hague, 2020

PBL publication number: 4068

^{*} Activity data compiled by FAO cf. IPCC source category definitions.

^{**} Statistics for Annex I countries only, reporting annually to UNFCCC (CRF files): up to year t-1. Sources: EDGAR v5.0 for CO_2 , CH_4 and N_2O (1970–2015); EDGARv4.2 FT2010 for F-gases (1970–2010); FT2018 for all.

GHG emissions per capita

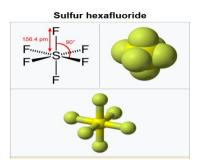


Table B.5 Greenhouse gas emissions per capita, per country and group, 1990–2018²⁴ (unit: tonnes of CO₂ eq per person)

											Total gr	eenhous	e gas ei	missions	per cap	ita, per	country	/group,	1990-20	18 (unit	: kg CO2	eq per p	person)						
Country/group	1990	1991	1992	1993	1994	1995	1996	1997	1998	1999	2000	2001	2002	2003	2004	2005	2006	2007	2008	2009	2010	2011	2012	2013	2014	2015	2016	2017	2018 Country/group
China	3.3	3.4	3.4	3.6	3.7	4.0	4.0	3.9	4.0	3.9	4.1	4.2	4.4	4.9	5.6	6.2	6.7	7.2	7.3	7.7	8.2	8.9	9.0	9.3	9.4	9.3	9.3	9.3	9.4 China *1
United States	24.2	23.8	23.9	24.2	24.3	24.2	24.6	24.9	24.7	24.5	25.0	24.4	23.9	24.0	24.2	24.0	23.6	23.7	22.9	21.4	22.1	21.6	20.9	21.0	21.3	20.6	20.2	20.0	20.5 United States *1
European Union	12.1	11.9	11.4	11.2	11.1	11.1	11.4	11.2	11.0	10.8	10.8	10.8	10.7	10.9	10.9	10.7	10.7	10.6	10.3	9.6	9.9	9.5	9.4	9.2	8.8	8.9	8.8	8.9	8.7 European Union *1
France	9.6	9.9	9.7	9.3	9.1	9.2	9.4	9.2	9.4	9.2	9.1	9.1	9.0	8.9	8.9	8.8	8.6	8.5	8.3	8.0	8.2	7.6	7.6	7.6	7.0	7.1	7.0	7.1	7.0 France *1
Germany	15.7	15.3	14.4	14.1	13.9	13.8	14.1	13.6	13.2	12.7	12.7	12.8	12.6	12.6	12.5	12.2	12.4	12.1	12.2	11.3	12.1	11.7	11.8	12.0	11.4	11.5	11.4	11.3	10.8 Germany *1
Italy	9.1	9.0	8.9	8.8	8.7	9.1	9.1	9.2	9.5	9.6	9.7	9.6	9.7	10.0	10.0	10.0	9.8	9.6	9.3	8.4	8.6	8.3	8.0	7.4	7.0	7.2	7.1	7.1	6.9 Italy *
Netherlands	14.7	14.9	14.7	14.8	14.7	15.0	15.7	15.3	15.0	14.5	14.3	14.2	13.9	14.0	14.0	13.8	13.6	13.6	13.2	12.8	13.4	12.6	12.6	12.4	11.9	12.3	12.3	11.9	11.7 Netherlands
Poland	13.5	13.3	12.8	12.7	12.4	12.4	12.8	12.5	11.5	11.3	10.8	10.6	10.4	10.7	10.7	10.8	11.1	11.1	10.9	10.5	11.0	11.0	10.8	10.7	10.4	10.5	10.8	11.0	11.2 Poland
Spain	7.6	7.8	8.0	7.6	7.9	8.2	8.0	8.5	8.7	9.2	9.6	9.4	9.8	9.8	10.1	10.2	9.9	10.1	9.2	8.3	7.9	7.9	7.8	7.2	7.3	7.6	7.4	7.7	7.6 Spain
United Kingdom	14.1	14.4	14.0	13.7	13.6	13.4	13.8	13.4	13.2	12.7	12.6	12.7	12.3	12.4	12.2	12.0	12.0	11.7	11.2	10.0	10.2	9.5	9.7	9.4	8.8	8.5	8.1	7.9	7.7 United Kingdom *1
India .	1.6	1.6	1.6	1.6	1.6	1.7	1.7	1.7	1.7	1.8	1.8	1.7	1.7	1.8	1.8	1.9	1.9	2.0	2.1	2.2	2.2	2.3	2.4	2.4	2.5	2.6	2.6	2.6	2.7 India *1
Russian Federation	20.3	20.0	18.4	16.9	15.1	14.7	14.3	13.5	13.4	13.8	14.1	14.3	14.3	14.7	15.0	14.9	15.5	15.6	15.6	14.6	15.5	16.1	16.3	16.0	15.9	15.9	15.8	16.1	16.9 Russian Federation *1
Japan	10.4	10.4	10.5	10.4	10.8	11.1	11.1	11.0	10.6	10.8	10.9	10.7	11.0	11.0	11.0	11.0	10.9	11.3	10.6	10.1	10.6	11.0	11.4	11.6	11.4	11.1	11.0	11.1	11.0 Japan *1
Other OECD G20	9.5	9.5	9.6	9.8	10.0	10.1	10.4	10.7	10.5	10.7	11.2	11.0	11.0	10.9	11.1	11.0	11.3	11.5	11.2	11.0	11.2	11.7	11.7	11.3	11.4	11.4	11.4	11.7	11.7 Other OECD G20
Australia	30.7	30.5	30.2	30.0	29.8	30.3	30.2	30.7	32.2	34.1	35.3	35.6	35.5	32.1	34.5	32.9	34.2	33.6	31.9	32.0	30.7	34.9	34.1	29.8	30.2	29.8	28.7	29.8	29.0 Australia *1
Canada	22.3	21.9	22.2	22.2	22.8	22.8	23.4	23.7	23.3	23.5	24.1	23.3	23.3	23.8	23.4	23.6	23.1	24.0	22.9	21.6	21.9	22.1	22.0	22.5	22.8	22.4	22.1	22.3	22.3 Canada *1
Mexico	5.5	5.6	5.5	5.7	5.9	5.8	5.9	6.2	6.4	6.1	6.3	6.3	6.3	6.5	6.5	6.6	6.8	6.8	6.8	6.7	6.7	6.7	6.7	6.6	6.4	6.4	6.4	6.4	6.3 Mexico *1
South Korea	7.5	8.0	8.4	9.0	9.5	10.2	10.8	11.2	9.7	10.5	11.7	11.8	11.6	11.5	11.9	11.8	11.9	12.1	12.2	12.3	13.2	13.7	13.7	13.5	13.4	13.7	13.8	14.2	14.6 South Korea *1
Turkey	4.1	4.1	4.2	4.2	4.1	4.3	4.6	4.7	4.8	4.7	5.0	4.6	4.7	4.8	4.8	4.9	5.4	5.7	5.7	5.7	5.8	6.1	6.5	6.4	6.8	7.0	7.5	7.9	8.0 Turkey *1
Other G20 countries	4.9	4.9	4.9	4.9	5.0	5.1	5.2	5.2	5.2	5.2	5.2	5.2	5.3	5.5	5.6	5.7	5.8	5.9	6.0	5.9	6.1	6.1	6.3	6.3	6.5	6.5	6.4	6.4	6.4 Other G20 countries
Argentina	8.9	8.6	8.6	8.6	9.0	8.5	8.9	8.6	8.4	8.5	8.5	8.3	8.1	8.7	9.0	9.0	9.3	9.4	9.6	8.9	8.9	8.9	9.0	8.9	9.1	9.0	9.0	9.0	8.9 Argentina *1
Brazil	4.5	4.5	4.6	4.7	4.8	4.9	4.9	5.0	5.0	5.0	5.0	5.1	5.2	5.3	5.5	5.5	5.4	5.5	5.6	5.4	5.8	5.9	6.0	6.1	6.2	6.1	5.9	6.0	6.0 Brazil *1
'ndonesia	2.4	2.4	2.5	2.6	2.6	2.6	2.7	2.8	2.7	2.7	2.7	2.7	2.8	2.9	2.9	2.9	3.0	3.1	3.0	3.1	3.2	3.2	3.4	3.4	3.5	3.5	3.5	3.6	3.7 Indonesia *1
Saudi Arabia	15.0	14.7	14.7	14.4	15.9	15.3	15.7	15.6	15.9	15.6	16.0	16.1	16.4	16.9	17.2	17.7	18.1	18.4	19.3	19.5	20.6	20.9	21.6	21.4	22.0	22.4	21.9	21.6	21.0 Saudi Arabia *1
South Africa	10.8	10.3	9.9	9.8	9.7	9.9	10.1	10.4	10.3	9.8	9.8	9.9	10.1	10.5	11.1	11.2	11.1	11.4	11.9	11.1	11.1	10.6	10.8	10.8	10.9	10.6	10.5	10.2	10.1 South Africa *1
Total Group of Twenty (G20)	6.9	6.8	6.7	6.7	6.7	6.8	6.8	6.8	6.7	6.7	6.8	6.8	6.8	7.0	7.3	7.4	7.6	7.8	7.7	7.6	8.0	8.2	8.2	8.2	8.3	8.2	8.1	8.2	8.3 G20 *3

Trends in global CO2 and total greenhouse gas emissions: 2019 Report

© PBL Netherlands Environmental Assessment Agency

The Hague, 2020

PBL publication number: 4068

GHG emissions per capita

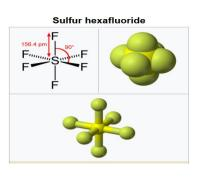
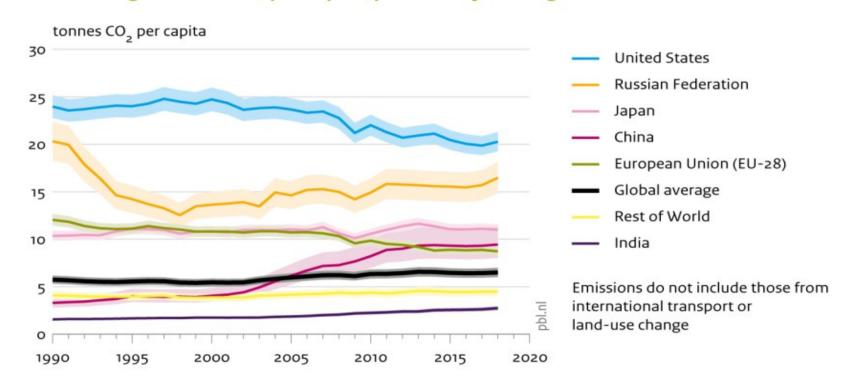


Figure 3.2
Greenhouse gas emissions, per capita, per country and region



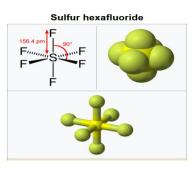
Source: UNPD; EDGAR v5.0 (EC-JRC/PBL, 2019) FT2018; incl. savannah fires FAO; F-gas: EDGAR v4.2 FT2018

© PBL Netherlands Environmental Assessment Agency

The Hague, 2020

PBL publication number: 4068

HCWH 2019 Report



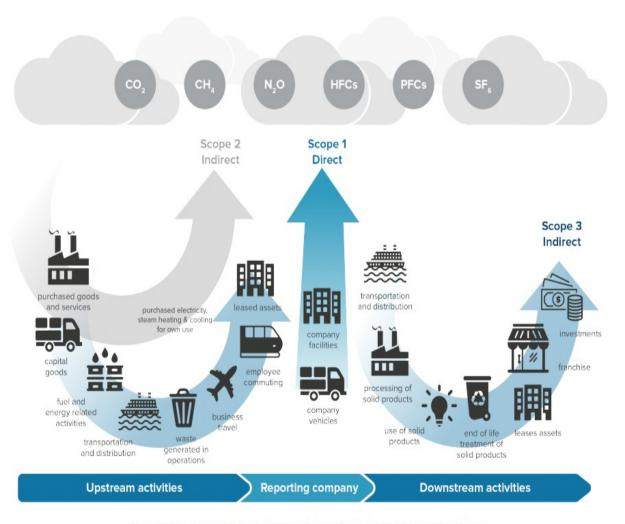


Figure 3: Greenhouse Gas Protocol Scopes 1, 2, and 3. (Source: Greenhouse Gas Protocol)

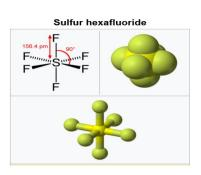
Presentation and reporting of results

The reporting of climate change impacts requires careful presentation so that the language used, and the systems and scopes applied are familiar to the intended audience and users of the information. The study reporting is framed by three general perspectives including the:

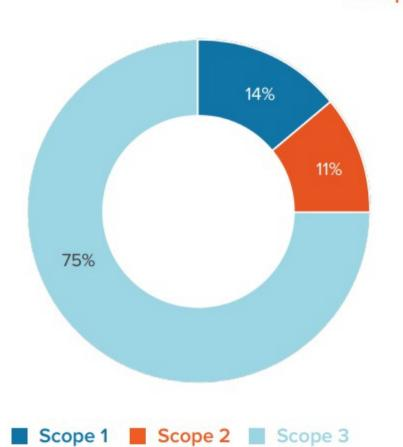
- World Input Output Database (WIOD) structure and economy sectors
- Structure of the WHO System of Health Accounts (SHA)
- Greenhouse Gas Protocol (GHGP) Scope 1, 2, and 3 categories

The GHGP scope categories are a widely applied and common framework (also in the health sector), for the allocation and reporting of GHG emissions of organizational and supply chain settings (Figure 3).

HCWH 2019 Report

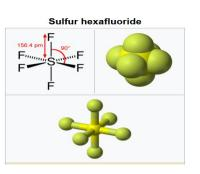


European Union



European Union health care	Value	Unit
Climate footprint	249	MtCO ₂ e
Emissions per capita	0.49	tCO ₂ e/ capita
Emissions as % of national footprint	4.7	%
Expenditure per capita	3668	USD
Expenditure as percentage of GDP	10.0	%
Health sector footprint equivalence to coal power plant emissions ³²	64	coal-fired power plants in one year

HCWH 2019 Report



GHG emissions by region




North America	Latin America & Caribbean	East Asia Pacific	South Asia	Europe & Central Asia	
1.65	0.20	0.26	0.03	0.43	tCO ₂ e/capita
0.58	0.13	0.60	0.05	0.39	GtCO ₂ e total
29	6	30	2	19	% global


Figure 9: Estimated health care emissions for World Bank regions other than Sub-Saharan Africa and Middle East and North Africa

SF₆

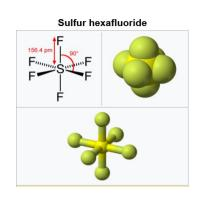
Sulfur hexafluoride

Medical





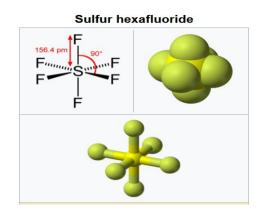
Contrast Media - SF₆



Sulfur hexafluoride lipid type A microspheres is an ultrasound contrast agent (Lumason/SonoVue)

SF6 content 8microlitre/mL (45microgram) 45ug equivalent to 1.125g CO2

Retinal Surgery





Search evidence...

P

Sign in

NICE Pathways

NICE guidance

Standards and indicators

Evidence search

BNF BNFC

CKS

Journals and databases

Read about our approach to COVID-19

NICE > Evidence search > Search results > Summary

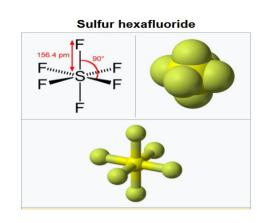
<u>Sulfur Hexafluoride (SF6) versus Perfluoropropane (C3F8) in the Intraoperative Management of Macular Holes: A Systematic Review and Meta-Analysis.</u>

Source: PubMed

Publisher: Journal of ophthalmology

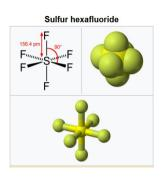
Publication date: 12 March 2019

GWP



 C_3F_8 GWP 100 year = 7,000 SF₆ GWP 100 year = 23,900 Silicone oil GWP 100 year = 0

Vitrectomy USA - 225,000/year



Study Description Go to ▼

Brief Summary:

Since the introduction of vitrectomy in 1971, this procedure has become the third most frequently performed ophthalmic surgery. Approximately 225,000 vitrectomies are performed annually in the United States and indications continue to expand. Known long-term complications of vitrectomy are relatively few and include retinal detachment and cataract formation. Although much has been written in the literature concerning acute rises in intraocular pressure (IOP) in the immediate postoperative period, there is surprisingly little information on long term IOP outcomes after vitrectomy. A recent report by Chang given at the LXII (62) Edward Jackson Memorial Lecture hypothesized a causal relationship between vitrectomy and open-angle glaucoma (OAG) via oxidative stress exacerbated by removal of the crystalline lens. A second report by Luk and colleagues reported similar conclusions in a modified cohort. Both studies, were retrospective in nature and did not perform baseline evaluations to exclude pre-existing glaucoma. Furthermore neither study accounted for natural history. Finally, our analysis has not reproduced similar results.

The primary purpose of this study is to analyze the full spectrum of optic nerve and macular changes between vitrectomized study eyes and their non-vitrectomized fellow eyes to control for natural history. Baseline evaluations will include examination by fellowship trained retina and glaucoma specialists, fundus photography, autofluorescence, optical coherence tomography (macula and optic nerve) and automated visual field testing. At 3 month then annually for 5 years after vitrectomy surgery, the cohort will undergo similar evaluation.

https://clinicaltrials.gov/ct2/show/study/NCT01162356

Sulfur hexafluoride

EasyGas SF6

https://www.fluoron.de/products/long-term-tamponades/easygas-sf6/?lang=en



Products About us Literature Contact Q





Sulfur hexafluoride

Medical Device – Class Ila

https://www.fluoron.de/products/long-term-tamponades/easygas-sf6/?lang=en





EC Certificate - Full Quality Assurance System

Supplementary Information to CE 575554

Issued To:

Fluoron GmbH Magirus-Deutz-Str. 10 89077 Ulm Germany

Number	Device Name	Intended purpose per IFU							
Class IIb									
MD 0105	silicone oil based long-term tamponades	implantable, postoperative eye tamponade							
MD 0105	silicone oil/alkane mix as long-term tamponades	implantable, postoperative eye tamponade							
MD 0105	perfluorinated gases as long-term tamponade	implantable, postoperative eye tamponade							
MD 0105	semi-fluorinated alkane as long- term tamponades	implantable, postoperative eye tamponade							
Class IIa									
MD 0105	perfluorinated alkanes as intraoperative tamponade								
MD 0105	semi-fluorinated alkane as wash- out	- 94							
MD 0105	aqueous solution for staining	- CESSE							

First Issued: 2016-06-27 Date: 2019-03-05 Expiry Date: 2021-04-10

...making excellence a habit."

Page 3 of 3

Multiple Breath Washout Devices

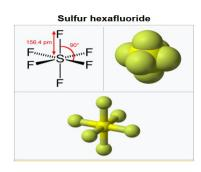


Table 1: Currently available multiple breath washout devices.

	Eco Medics infants	Eco Medics preschool and older	ndd EasyOne Pro LAB*	Innovision Innocor
Method	SF ₆	N ₂	N ₂	SF ₆
Flow/volume measurement	Ultrasonic flowmeter;	Ultrasonic flowmeter	Ultrasonic flowmeter	Pneumotachometer
Tracer gas measurement	indirect via molar mass mainstream	Indirect via O ₂ and CO ₂ measurement	Indirect via molar mass, O ₂ and CO ₂ measurement	Direct via photoacoustic spectroscopy, gas reservoir bag
Gas concentration	4% SF ₆	100% O ₂	100% O ₂	SF ₆ mixture: 0.1% or 0.2% SF ₆ (27.6% O ₂ , 0.35% N ₂ O)
Validation studies	Lung model Schmidt [29], Gustafs- son [30]	Lung model and <i>in vivo</i> Singer [31]	-	In vivo Horsley [10] Lung model and in vivo Gonem [32]
Methodological studies	Anagnostopoulou [33], Latzin [34]	Jensen [35], Summermatter [36]	-	Horsley [37], Downing [38], Grønbæk [39], Gonem [25], Gonem [32], Nielsen [40], Shawcross [41]
Application in healthy	Fuchs [42], Anagnostopoulou [33], Gray [43] Gray [44]			Downing [38]
Studies in cystic fibrosis	Belessis [45], Simpson [46], Hall [47]	Stanojevic [48], Stahl [49], Amin [50], Ramsey [51]		Davies [52]
Cystic fibrosis and controls		Singer [53], Poncin [54]	Poncin [54]	Downing [38]
Other disease groups	Hulskamp [55], Latzin [56]	Yammine [57], Boon [58], Nyi- las [59], Madsen [60], Jaren- back [61]	Fuchs [62]	Macleod [63]

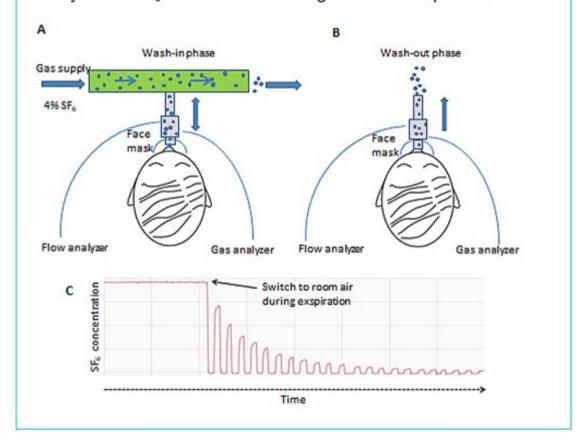
 CO_2 = carbon dioxide; O_2 = oxygen; N_2 = nitrogen; N_2O = nitrogen dioxide; SF_6 = sulphur hexafluoride This table is meant to provide a current overview of available setups and does not necessarily represent the full body of existing literature. Please refer to the respective manufacturer for an update on current studies and recent developments. Manufacture of AMIS 2000 (Innovision) has been discontinued (http://www.innovision.dk/Products/AMIS_2000.aspx, accessed on 1 March 2017). * Before 2012, ndd EasyOne Pro was in use for multiple-breath washout measurement using 4% SF_6 (MM sidestream) (Fuchs [64], Fuchs [65], Ellemunter [66], Fuchs [62]).

Swiss Medical Weekly · PDF of the online version · www.smw.ch

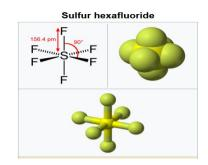
Page 3 of 13

Review article: Biomedical intelligence | Published 16 August 2017 | doi:10.4414/smw.2017.14483 Cite this as: Swiss Med Wkly. 2017;147:w14483

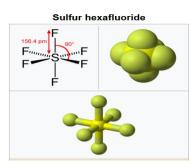
Figure 1: Schematic illustration of a sulphur hexafluoride (SF₆) multiple breath inert gas washout test. Equipment displayed includes a facemask, flowmeter, gas analyser and the inert extrinsic gas used. The wash-in phase of 4% SF₆ is given in panel A, the washout phase in panel B. The red tracing in panel C shows the decay in the SF₆ concentration during the washout-phase.



Review article: Biomedical intelligence | Published 16 August 2017 | doi:10.4414/smw.2017.14483 Cite this as: Swiss Med Wkly. 2017;147:w14483



Thorax March 2021



Respiratory research
Original research

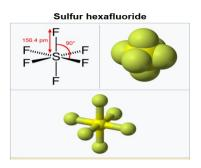


Multiple breath washout (MBW) testing using sulfur hexafluoride: reference values and influence of anthropometric parameters

Abstract

Background Multiple breath washout (MBW) using sulfur hexafluoride (SF_6) has the potential to reveal ventilation heterogeneity which is frequent in patients with obstructive lung disease and associated small airway dysfunction. However, reference data are scarce for this technique and mostly restricted to younger cohorts. We therefore set out to evaluate the influence of anthropometric parameters on SF_6 -MBW reference values in pulmonary healthy adults.

Nature 2020



www.nature.com/scientificreports



OPEN

Feasibility and clinical applications of multiple breath wash-out (MBW) testing using sulphur hexafluoride in adults with bronchial asthma

Frederik Trinkmann (1)^{1,2*}, Steffi A. Lenz¹, Julia Schäfer¹, Joshua Gawlitza³, Michele Schroeter¹, Tobias Gradinger², Ibrahim Akin^{1,4}, Martin Borggrefe^{1,4}, Thomas Ganslandt (1)² & Joachim Saur¹

SCIENTIFIC REPORTS | (2020) 10:1527 | https://doi.org/10.1038/s41598-020-58538->

PLOS 2011





Tidal Volume Single Breath Washout of Two Tracer Gases - A Practical and Promising Lung Function Test

Florian Singer¹, Georgette Stern¹, Cindy Thamrin¹, Oliver Fuchs¹, Thomas Riedel², Per Gustafsson³, Urs Frey4, Philipp Latzin1*

1 Division of Respiratory Medicine, Department of Paediatrics, University Children's Hospital of Bern, Bern, Switzerland, 2 Paediatric and Neonatal Intensive Care Unit, Department of Paediatrics, University Children's Hospital of Bern, Bern, Switzerland, 3 Department of Paediatrics, Central Hospital, Skövde, Sweden, 4 Department of Paediatrics, University Children's Hospital Basel, Basel, Switzerland

Abstract

Background: Small airway disease frequently occurs in chronic lung diseases and may cause ventilation inhomogeneity (VI), which can be assessed by washout tests of inert tracer gas. Using two tracer gases with unequal molar mass (MM) and diffusivity increases specificity for VI in different lung zones. Currently washout tests are underutilised due to the time and effort required for measurements. The aim of this study was to develop and validate a simple technique for a new tidal single breath washout test (SBW) of sulfur hexafluoride (SF₆) and helium (He) using an ultrasonic flowmeter (USFM).

Methods: The tracer gas mixture contained 5% SF₆ and 26.3% He, had similar total MM as air, and was applied for a single tidal breath in 13 healthy adults. The USFM measured MM, which was then plotted against expired volume. USFM and mass spectrometer signals were compared in six subjects performing three SBW. Repeatability and reproducibility of SBW, i.e., area under the MM curve (AUC), were determined in seven subjects performing three SBW 24 hours apart.

Results: USFM reliably measured MM during all SBW tests (n = 60). MM from USFM reflected SF₆ and He washout patterns measured by mass spectrometer. USFM signals were highly associated with mass spectrometer signals, e.g., for MM, linear regression r-squared was 0.98. Intra-subject coefficient of variation of AUC was 6.8%, and coefficient of repeatability was 11.8%.

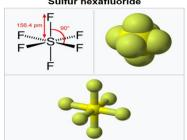
Conclusion: The USFM accurately measured relative changes in SF₆ and He washout. SBW tests were repeatable and reproducible in healthy adults. We have developed a fast, reliable, and straightforward USFM based SBW method, which provides valid information on SF₆ and He washout patterns during tidal breathing.

Citation: Singer F, Stern G, Thamrin C, Fuchs O, Riedel T, et al. (2011) Tidal Volume Single Breath Washout of Two Tracer Gases - A Practical and Promising Lung Function Test. PLoS ONE 6(3): e17588. doi:10.1371/journal.pone.0017588

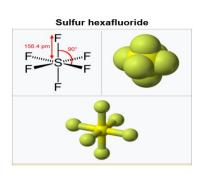
Editor: Dominik Hartl, Ludwig-Maximilians-Universität München, Germany

Received December 11, 2010; Accepted January 27, 2011; Published March 10, 2011

Sulfur hexafluoride



Early Work - 1987



LABORATORY REPORTS

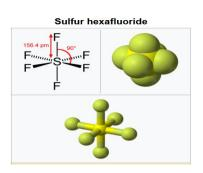
Anesthesiology 67:543-550, 1987

Measurement of Lung Volume by Sulfur Hexafluoride Washout during Spontaneous and Controlled Ventilation: Further Development of a Method

A. Larsson, M.D.,* D. Linnarsson, M.D.,† C. Jonmarker, M.D.,* B. Jonson, M.D.,‡ H. Larsson, M.S.,§ O. Werner, M.D.¶

We conclude that the present system retains the advantages of its predecessor, but has a wider scope. It can be used both during spontaneous breathing and during artificial ventilation in awake and anesthetized patients.

Benefit of SF6 in MBW



Improved resolution



Q&A